# PEDESTAL INSTALLATION INSTRUCTIONS FOR HARDWOOD BENCH TOPS

# **General Instructions**

- 1. Check material received against the packing list. First, check the number of packages received and then check the contents of each package.
- 2. Check the material received for damage. If damage has occurred, secure a "damage notation" from the carrier
- 3. Identify each part as it is unpacked and put like parts together as close as possible to the working area where they are to be assembled.
- 4. Be careful to use the correct hardware as specified in the assembly instructions.

# **CAUTION**

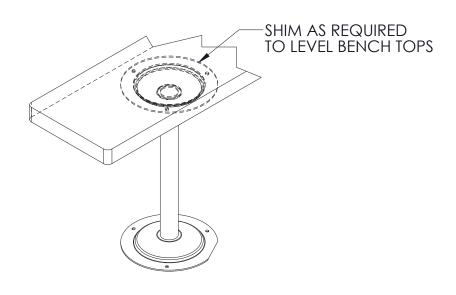
In the interest of safety, all lockers must be securely anchored to the floor and/or wall. For safety, handle all components carefully and wear work gloves when assembling lockers. Install all units plumb and tighten all hardware securely. Retain instruction for future reference.



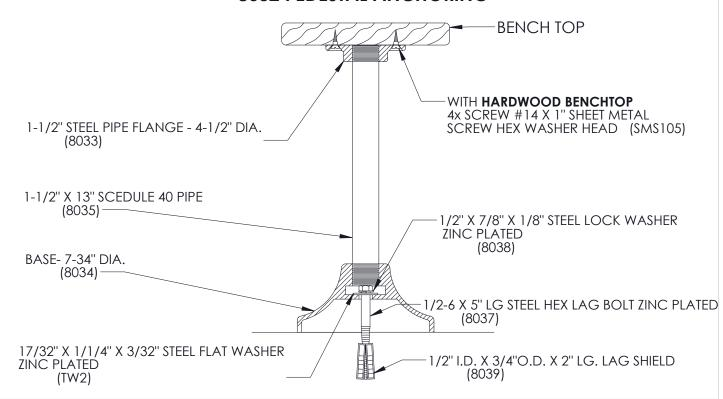
800-252-5633 info@ArtMetalProducts.com www.ArtMetalProducts.com

### **GENERAL ASSEMBLY FOR PEDESTALS**

USING THE PEDESTAL AS A TEMPLATE, LOCATE CENTERS. DRILL 3/16" HOLES AND ATTACH WITH THE SCREWS PROVIDED. FLOOR ANCHORS ARE PROVIDED BY THE INSTALLER. RECOMMENDED HILTI ALUMINUM HIT ANCHORS CAT. NO. 5400192 OR 1/4" X 2" TAP-CON.

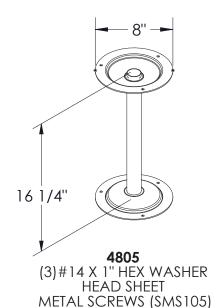


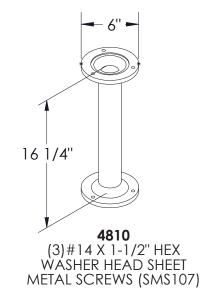
### 8032 PEDESTAL ANCHORING

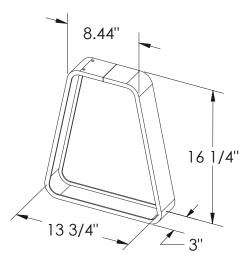


\$A0754-1WD 10/31/2024

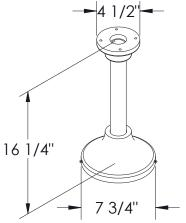
## PEDESTAL TO HARDWOOD BENCH TOP ATTACHMENT HARDWARE



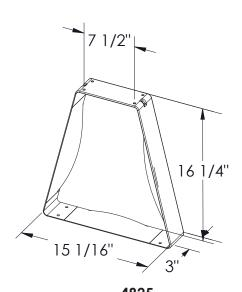




4820 (4)#14 X 1" HEX WASHER HEAD SHEET METAL SCREWS (SMS105)



8032 (4)#14 X 1" HEX WASHER HEAD SHEET METAL SCREWS (SMS105)

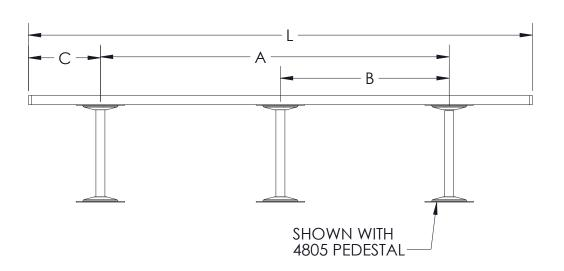


4825 (4)#14 X 1" HEX WASHER HEAD SHEET METAL SCREWS (SMS105)

NOTE: FLOOR ANCHORS SUPPLIED BY OTHERS

# HARDWOOD BENCHTOP PEDESTAL SPACING





LENGTH	L	Α	В	С	QTY. OF PEDESTALS
3 FT.	36"	24"	Х	6"	2
4 FT.	48"	32"	X	8''	2
5 FT.	60''	40''	Х	10"	2
6 FT.	72"	48''	X	12"	2
7 FT.	84"	60''	Χ	12"	2
8 FT.	96"	72"	X	12"	2
9 FT.	108"	84"	42"	12"	3
10 FT.	120"	96"	48"	12'	3
11 FT.	132"	108"	54"	12"	3
12 FT.	144"	120"	60''	12"	3
13 FT.	156"	132"	66"	12"	3
14 FT.	168"	144"	72"	12"	3
15 FT.	180"	156"	52''	12"	4

SA0754-3WD 10/31/2024